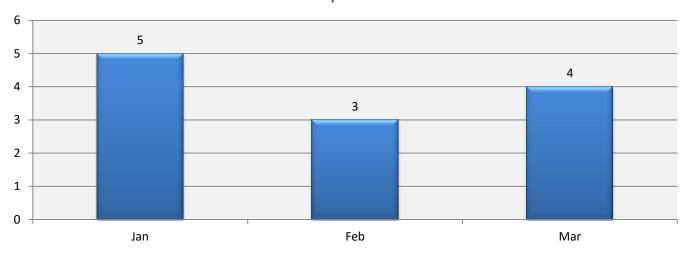
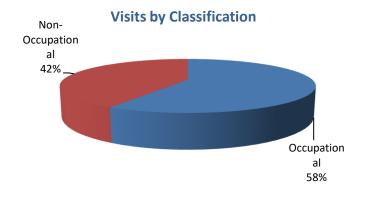
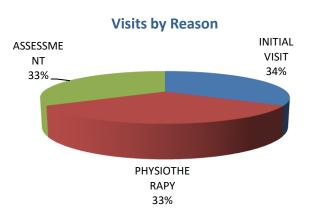
For year:

2019

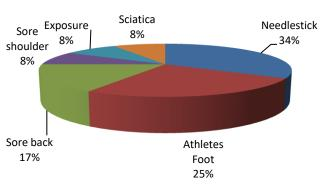
Total visits per month - YTD



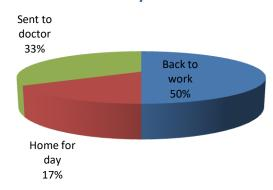




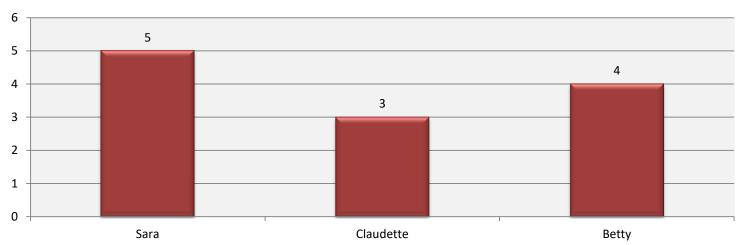
Visits by Condition



Visits by Action



Visits by Managing Staff



For year:

2019

Group (AII)

Count of Visit date	Month												
Group	Jan	Feb	Mar	Apr	May	Jun	Jul	Aug	Sep	Oct	Nov	Dec	Grand Total
Fairmont PS - EA	3	1	4										8
Administration	2	2											4
Grand Total	5	3	4										12

For year:

2019

Group (AII)

Count of Visit date	Month												
Staff Activity	Jan	Feb	Mar	Apr	May	Jun	Jul	Aug	Sep	Oct	Nov	Dec	Grand Total
SARA	5	3											8
CE			4										4
Grand Total	5	3	4										12

For year:

2019

Managing Staff	Classification	Reason 1	Condition 1	Treatment 1	Action 1	ount of Key
Sara						5
	Occupational	INITIAL VISIT	Needlestick	Needlestick kit	Back to work	3
		ASSESSMENT	Athletes Foot	Consultation	Sent to doctor	1
	Non-Occupational	ASSESSMENT	Athletes Foot	PHY-CONSULTATION	Sent to doctor	1
Claudette						3
	Occupational	PHYSIOTHERAPY	Sore shoulder	Exercises	Back to work	1
	Non-Occupational	PHYSIOTHERAPY	Sore back	Deep tissue	Home for day	1
			Sciatica	Exercises	Back to work	1
Betty						4
	Occupational	INITIAL VISIT	Needlestick	Needlestick kit	Back to work	1
		ASSESSMENT	Exposure	Consultation	Sent to doctor	1
	Non-Occupational	PHYSIOTHERAPY	Sore back	Deep tissue	Home for day	1
		ASSESSMENT	Athletes Foot	Consultation	Sent to doctor	1
Grand Total		·	·	·	·	12